

VINOTH BUILDERS

"VINOTH VERONA"

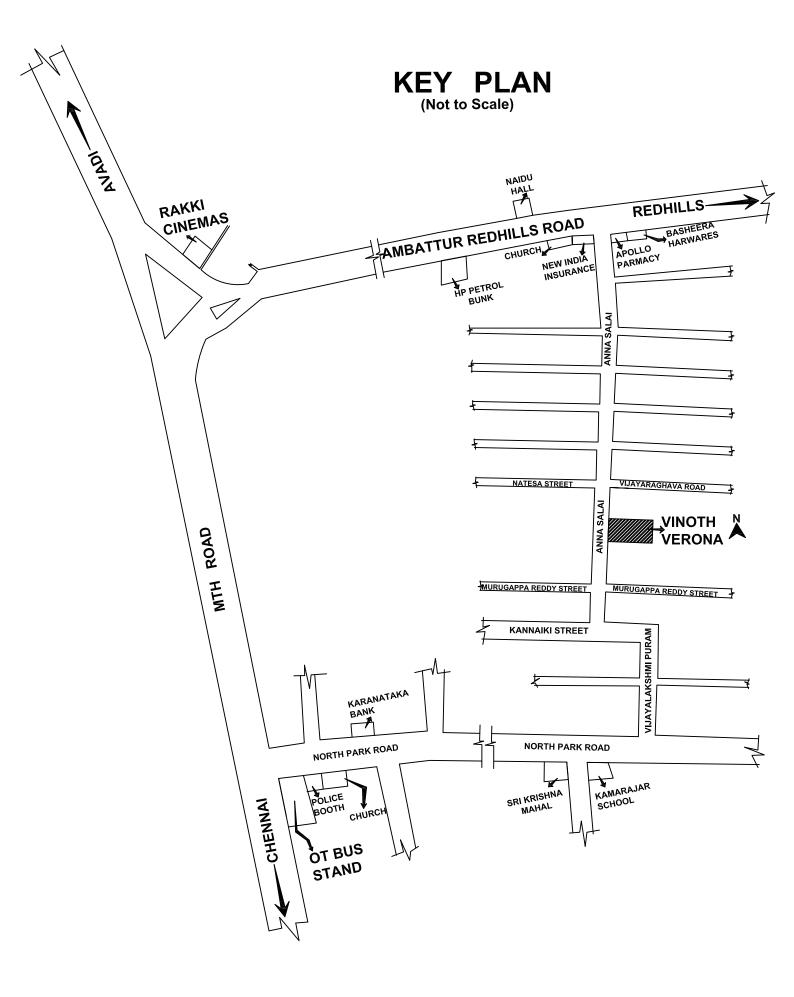
AMBATTUR

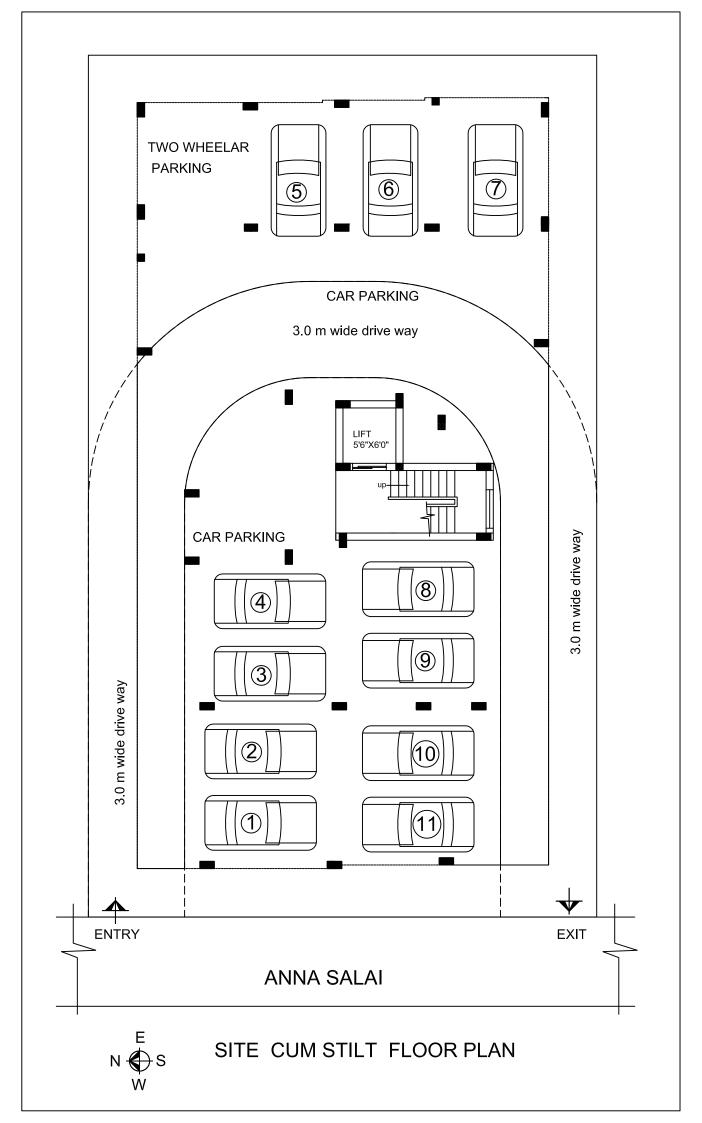
(Near Ambattur O.T Bus Depot)

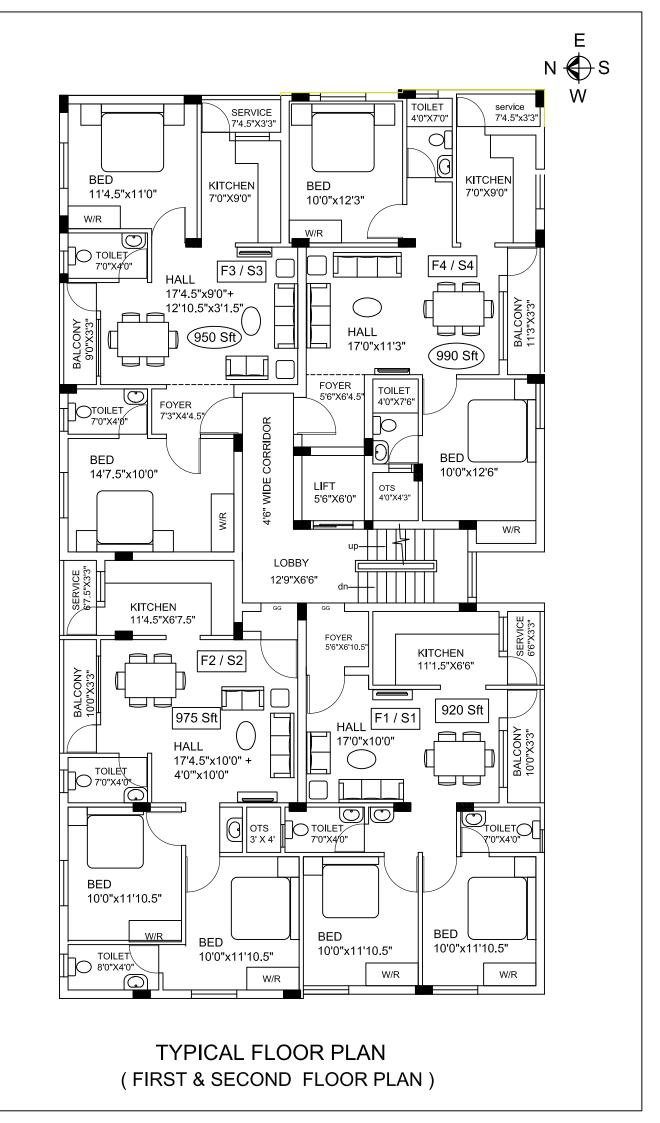
Site Address: PLOT NO 7 Anna Salai Main Road Venkatapuram Ambattur Chennai 600 053

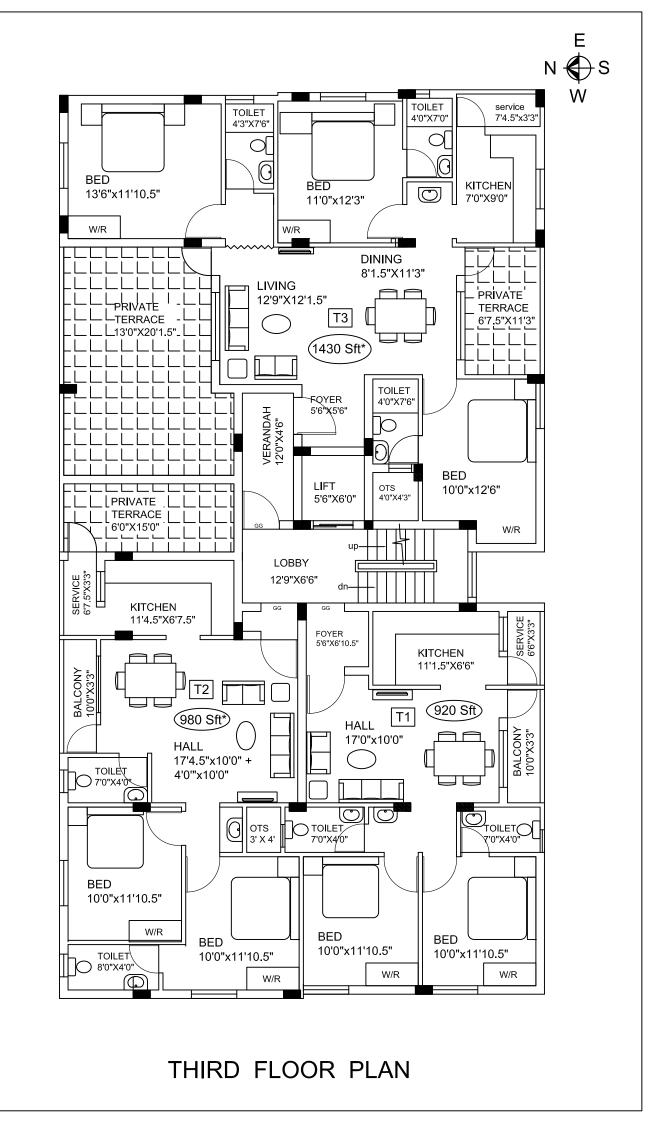
RERA Approval No: TN/29/Building/0359/2020, Dated.29.09.2020

Office: Z-268, 5th Avenue, Annanagar, Chennai – 600 040 Mobile No: 9380 600 600 Tele no: 044 – 42612076 Email: sales@vinothbuilders.in









SPECIFICATION

STRUCTURE:

Structure	:	Reinforced Cement Concrete framed structure
Roof	:	Reinforced Cement Concrete roof and high-quality cool roof tiles for terrace
Walls	:	AAC blocks (Autoclaved aerated concrete)
Wall & Ceiling finishing	:	Neatly plastered in CM. Putty Finish (only inside the flat)
Ceiling finishing (common area):		Neatly plastered in CM.
Wardrobe & Loft Bedroom	:	All bedrooms with a open wardrobe. Master bed room with a open loft (wooden ply bottom) along one side of the room (as per drawing)
Kitchen	:	open cupboard and RCC loft (as per drawing)
FLOORING/ SKIRTING/DAD	o wo	<u>RK</u>
Flooring except Toilet, Balcony & service area	: \	Vitrified Tiles (2'0" x 2' 0")
Kitchen	: P	ozzolana Vitrified Tiles(2'0"x2'0")
Skirting	: 3′	' height with Vitrified tiles
Wall tiles		Glazed tiles (1'0 x 1'6") to a height of 7' 0" in Foilets and 2'0" over the kitchen counter.

Toilet, Balcony service FlooringAnti-skid Ceramic tiles (1'0" x 1'0") sizeKitchen Counter:Black Granite (G20) above RCC slab

JOINERIES

Doors

Main door- (3'3" x 7'0")	:	Frames with Seasoned solid wood of 5" x 3" in size. Shutters with 35 mm thick Solid core hard wood content, Boiling Water Proof Grade Flush door with Teak veneer both side including Varnish finish
French door at living	:	UPVC Frame sliding shutters with plain glass
Bed Room Doors (3'0" x 7'0")	:	Frames with Seasoned solid wood of 4" x 2.5" in size. Shutters with 30 mm thick Solid core hard wood content, Boiling Water Proof Grade Flush door with Enamel paint finish
Toilet & balcony Door (2'6" x 7'0") <u>Windows</u>	:	Frames with Seasoned solid wood of 4" x 2.5" in size. Shutters with 30 mm thick Solid core hard wood content, Boiling Water Proof Grade Flush door with Enamel paint finish.
Bedrooms	:	UPVC frame openable shutters with plain glass.
kitchen	:	UPVC frame sliding shutters with plain glass
Locks	:	Main door with Digi lock, Bedroom Door with Mortice lock
<u>FINISHES</u>		
Painting		
a) Internal wall & ceiling	:	Premium emulsion 2 coat over one coat of Primer & 2 coat of Putty

b) External		ther proof exterior emulsion 2 coat one coat of Primer.
c) Wood work		nel paint 2 coat over one coat of wood er & 2 coat of Chalk Putty
d) Grills	: Enan Prim	nel paint 2 coat over 1 coat of Metal er
e) Carparking Area		ther proof Exterior emulsion paint 1 coat of primer.
ELECTRICAL		
Wiring	with	cealed wiring with IS brand appropriate gauge without any fitting fixtures
Switches	Swit	g and Dining with Touch Modular ches. Other rooms with Anchor roma s equivalent
Inverter wiring facility	& 1 f	ng for inverter facility for 1 light point an point in each room without battery nverter.
Points		
a) Hall & Dining	5 Am Switc	oint - 1no, light point - 2nos & ps socket point-1no in touch modular h, one for hall and another for Dining Iormal 5 Amps socket point – 2nos.
b) Hall Tv unit		nps socket point - 2nos, oint -1no and Telephone point - 1no
c) Master bedroom	5 Am	point - 1no, light point – 2nos, ups socket point -3nos, AC point -1no pint – 1no, Telephone point -1no.
d) Common bedroom	5 Am	point-1no, light point -2nos, ips socket point - 2nos & oint - 1no.

e) kitchen	:	light point -2nos, 5 Amps socket point- 4nos & 15 Amps socket point-2nos
f) Toilet	:	light point-2nos, 15 Amps socket point- 1no & Exhaust fan point-1no.
PLUMBING		
Pipes:		
Concealed pipe	:	CPVC of Ashirwad / Astral SDR 11 or its equivalent with suitable dia
Open pipe	:	PVC Pipe of Truebore / Finolex or its equivalent with suitable dia
Sanitary		
Closet	:	EWC Floor mounted single piece closest in all toilets of hindware makes or its equivalent.
Washbasin	:	Wall hung wash basin of parry ware or its equivalent in all toilets & in dinning
CP fittings	:	Hindware or its equivalent
Sink	:	Stainless Steel sink of diamond brand or its equivalent
COMMON AMENITIES		
Water Supply	:	Bore well with 600' depth with 2HP Texmo submersible Motor OHT for bore and metro water Underground sump with 12500 liters Capacity with 1HP Mono block motor
CCTV Surveillance	:	8 outdoor bullet 2mp Camera with 8 Channel DVR
Lift	:	Automatic door lift with ARD & VVVF with 6-person capacity

Video Door Phone	:	Video door phone with 4" color monitor with common access Control
Car parking Area	:	Ceramic Parking Tiles
/ setback areas	:	Cement Concrete inter locking paver block 65mm thick
SPECIAL AMENITIES		
Inside the flats	:	Living & Master Bedroom - one wall to be Finished with Internal texture as per coating Builder's choice
Safety amenities	:	Burgler Alarm and Gas leak sensor.
Other Amenities	:	Common lights with timer control for Auto on-off.
		Children Play area.